

#### **International Journal of Asian Social Science**

ISSN(e): 2224-4441/ISSN(p): 2226-5139



URL: www.aessweb.com

# SOCIAL CAPITAL IN SELECTED BUSINESS ASSOCIATIONS OF FOOD PROCESSING SMES IN TANZANIA AND RWANDA: A SYNTHETIC BASED APPROACH



#### Freddy Jirabi Gamba<sup>1</sup>

<sup>1</sup>Faculty of Economics and Management Sciences Institute of Finance Management (IFM), Dar es Salaam, Tanzania

#### **ABSTRACT**

The presence of social capital has been instrumental for effective performance and development of business associations, the private sector and the economy at large. Sometimes social capital has been equated to networking and associational undertakings in socio-cultural and economic settings. This study analyses the extent to which social capital is experienced in selected business associations of food processing SMEs in Tanzania and Rwanda in terms of trust and social cohesion, collective action and information sharing. Target population of the study was food processing SMEs. Sample size was 145 SMEs. Responses of the subjects were collected through questionnaires and comparative analysis was used. Based on World Bank Declaration of twin initiatives which states that: "Institutional reform and the promotion of social capital are key elements on the road to empowerment"? It is observed that Rwanda had put the twin initiative into practice and enabled the shift of socio-cultural and economic paradigm. It is concluded that Rwandan business associations have more social capital than Tanzanian ones and so would influence the private sector and the economy. The implication is that Rwanda as a country with organised and empowering social capital structures can develop faster than Tanzania.

© 2017 AESS Publications. All Rights Reserved.

Keywords: Social capital, Business association, SMEs, Trust, Collective action, Information sharing.

#### **Contribution/ Originality**

This study contributes in the existing literature by comparing social capital in business set-up in countries belonging to the same regional block. Available literature concern largely with measuring it at the aggregate national and cross-country frameworks in informal groupings, political and democratic aspects lacking focus on business and regional orientations.

#### 1. INTRODUCTION

This paper aims at analysing and comparing social capital (SC) in selected business associations (BAs) of food processing SMEs in Tanzania and Rwanda in terms of trust and social cohesion (TSC), collective action (CA) and information sharing for attempting to explain differences in development considering that institutional reform is visibly adopted to both countries. Other social capital elements such as networking, values and norms are embedded in associations' structures (Cote and Healy, 2001). Dimensions of SC categorize BAs as one of the types of networks, which is a key element in structural SC (Granovetter, 1973; Hazleton and Kennan, 2000). This implies that BAs are among the constructs of SC. SC and BAs are recognised as catalysts for private sector development in both developed and developing economies (Bennett and Ramsden, 2007). Though BAs role to provide services that SMEs

utilise in economies is well documented in literature less is done in national and regional priority sectors (Pedersen, 2003). Food processing sector is one of priority sectors for economic development in East African countries (URT, 2003; Rotich, 2005; URT, 2005; 2009; Republic of Kenya, 2010; Republic of Rwanda, 2012) where national programmes such as NSGRP- 2005, Kilimo Kwanza – 2009 and NDV 2025 are promoted in Tanzania, whereas, Kenya Vision 2030 and Rwanda Vision 2020 are described in Kenya and Rwanda Respectively. Therefore, this sector commands huge development impact and is documented in various national and regional policies. Elements or components of SC are described to enrich the analysis of this study (Cote and Healy, 2001; Dudwick *et al.*, 2006; Sabatini, 2009; Nuzzo, 2010). Moreover, the nexus of SC and BAs is displayed in literature (Hazleton and Kennan, 2000; Goldsmith, 2002; Miruka, 2007). Miruka (2007) assertion that SC is "the organic development of the whole society" triggers the need for general comparison between East African countries where specificities of Tanzania and Rwanda can be visualized for a start.

The contexts of Rwanda and Tanzania have been taking opposite directions. Rwanda cultural and economic trends have been alerting the need of more understanding. It is controversial for example, how the economy of Rwanda has improved dramatically after the 1994 genocide. The ethnic discrimination associated with lack of trust between ethnic groups has characterized Rwanda since Belgium colonialism. Historically, Rwanda had strong exclusive bonding SC within the two giant ethnic groups; the Tutsi and the Hutu. However, lack of trust, social cohesion and minimal sharing of economically constructive information was dominating (Sullivan et al., 2006). These shortcomings had resulted to ethnic discrimination, lack of empowerment to entrepreneurs and difficult of building transparent and focused business networks and associations. Tanzania in the other hand with more than 120 tribes has experienced peace and tranquillity, free movement of people, and lack of visible ethnic discrimination. However the business performance and change has not been noticeably connected to the context. This implies that while Rwanda had bonding SC, Tanzania had not put SC into political and productive processes (Fukuyama, 1995; Healy, 2001). Other Demographic Parameters of Tanzania and Rwanda that can instigate skeptism and need of understanding performance and development enablers are such that (1) Tanzania's geographical area is 39 times larger than Rwanda's area; (2) the Tanzania's population is 4.1 times larger than Rwanda's population; (3) Rwanda's population density is 8.5 times larger than Tanzanian; (4) More rural populated in Rwanda than Tanzania, whereas, Urban population is bigger in Tanzania than Rwanda; (5) Rwanda's population is growing faster than Tanzanian; (6) Tanzania has experienced peaceful change of political power while violence has been observed in Rwanda before the genocide in 1994, Rwanda now is exercising democracy; (7) Entrepreneurs and Business Managers are younger in Rwanda than Tanzania; The government leaders are younger in Rwanda than in Tanzania. Despite the described context of Rwanda, the rank that Rwanda holds in the world of economy by now can instigate need of investigating the reasons and compare with other economies with historically stable political and economic pillars. The experience of civil wars in Rwanda was an undeniable evidence of lack of SC (Schiff, 1998; Narayan and Pritchett, 1999). There is a paradigm shift in Rwanda that needed to be understood and in social relations, this can be described as "shifting from bonding social capital to higher level of social capital" (emphasis added) namely bridging and linking social capital.

#### 2. METHODOLOGY

The sample size was 145 food processing SMEs belonging to four BAs, two from Rwanda and two from Tanzania. Responses of the subjects were collected through questionnaires, which were administered among them and unstructured interview were employed for seeking more insight. The non-response rate was 13%. Questionnaires were administered among the SMEs operating in Dar es Salaam, Coast and Arusha in Tanzania and Kigali and its outskirts such as inRwandex, Kinamba 1 and 2, Giticyinyoni, Giticyi Industrial Area, Muhanga, Nyagatare, Kabuye and Kigali Industrial Area in Rwanda. Convinient sampling technique was used. The analysis is based on synthetic approach of measuring SC which uses unit-weighted composite variable, where data from each variable are being

equally weighted (Dudwick *et al.*, 2006; Sabatini, 2009; Nuzzo, 2010). The approach combines various SC aspects and determines the average into a single synthetic measure. The reason of using synthetic approach is the multi-dimensional nature of the concept of SC.

#### 3. LITERATURE REVIEW

#### 3.1. What is Capital and Social Capital?

The term capital originated from economics. According to Marshall (1920) capital is that part of wealth which can be used for further production except free gifts of nature. Therefore, money, machines, factories are included in capital provided they are used in production. Later, the modern forms of capital bearing productive economic meaning such as human, physical, financial and social capital came into being (Bourdieu, 1986). The term capital has been commonly used in accounting and finance using terms like initial capital, working capital, share capital, equity capital, debt capital, paid up capital, and fixed capital. On the other hand Social capital (SC) is "the ability of people to work together for common purposes in groups and organizations" (Fukuyama, 1995). "SC is defined by its function. It is not a single entity, but a variety of different entities having two characteristics in common. One, they all consist of some aspect of social structure, and two, they facilitate certain actions of individuals who are within the structure" (Coleman, 1990). SC is a common property resource whose value depends on the level of interaction between people. Therefore, it includes features of social organization such as networks, norms, and social trust that facilitate coordination and cooperation for mutual benefit (Putnam, 1993). Cote and Healy (2001) define SC as "networks together with shared norms, values and understandings that facilitate co-operation within or among groups". The World Bank (WB) is more expansive and suggests: "SC refers to the institutions, relationships, and norms that shape the quality and quantity of a society's social interactions. SC is not just the sum of the institutions which underpin a society; it is the glue that holds them together". Miruka (2007) described SC as the organic development of the whole society. Like Fukuyama (1995) and Coleman (1990); Warren (2008) asserts that the fundamental function attributed to SC is the ability of people to group together to obtain some collective benefit. These benefits are for the entire group as well as captured by individuals within the group. Mwangi and Ouma (2012) demonstrated that SC enables people to attach greater value in their groups which facilitate collective action. Mwangi and Ouma (2012) further reflects on Bowles and Gintis (2002) who argue that a group is comprised of people who interact directly, frequently and in multi-faceted ways for creating value. Bowles and Gintis (2002) further propose that groups lower uncertainty and reduce transaction costs, thereby fostering economic activity at the micro level, while at the same time providing a new analytical tool to explain some macro phenomena. Bennett and Ramsden (2007) argues that associations enable access to private information unavailable to markets, monitor members' behaviour and punish individual members who go against the social norms. According to Mwangi and Ouma (2012) sharing information among members reduces transactions costs, increases the sense of belonging that facilitates collective decision making while the solidarity and reciprocity that emerge from the networks diminish opportunistic behaviour.

#### 3.2. The Relationship between Social Capital and BAs

The relationship between SC and BAs is important for establishing their interdependence and co-existence. First, according Fukuyama (1995) SC presides when people work together in formal or informal setting. This means BAs are some of settings that enable group tasks, which is argued by Fukuyama (1995) as important for social and economic progress. This can mean that having an association of people or an institution implies the presence of SC. However, SC is a precondition and prerequisite for forming and running a BA (Goldsmith, 2002). Second, the three dimensions of SC namely, structural, relational and cognitive; categorize organizations and associations as one of the types of networks, which is a key element in structural SC (Granovetter, 1973; Hazleton and Kennan, 2000). This implies that BAs are among the constructs of SC. Third, SC is an infrastructure as they are economic infrastructure

and enables formation of various voluntary or statutory, and formal or informal social institutions such as civil society organizations (CSOs) and Professional associations (PAs) which in turn depending on the context, produce different forms of SC (Granovetter, 1973; Hazleton and Kennan, 2000). Fourth, the co-existence of BAs and SC; There are debates about the co-existence of BAs and SC. BAs as one of the networks and being voluntary and formal organizations of business firms based on 'acquired' status (Miruka, 2007) and informal and birth based status engage in different negotiations (Moore and Hamalai, 1993). They negotiate and bargain over public policy issues and internal operations; this needs quality SC (Fukuyama, 1995). The SC builds trust among actors who are within and without the BA and therefore promotes transparency, freedom of expression and collective action for group endeavours. This suggests that the presence of SC enables creation of vibrant and well functioning BAs.

Social Capital is one of factors for effective BAs. Doner and Schneider (2000a) gave three factors for ensuring effective performance of BAs namely; (1) high density of membership which enables BAs' adequate member representation and transparency; (2) valuable selective benefits - the services provided by BAs that promote opportunities, members' motivation to join, commitment and prolonged life span of the BA; and (3) effective internal mediation for member interests. Bennett (2000) and Bennett and Ramsden (2007) concurred with the factors that they enable a BA to resolve internal obstacles to collective actions. Dudwick *et al.* (2006) showed that collective action is one of SC elements and is about how people work with others in associations in response to crisis. Moreover, Gabbay and Leenders (2002) noted that collective action is used to deal with constraints beyond enterprise ability. However, Fukuyama (1995) and others asserted that the effective performance of BAs are facilitated bysocial capital which is reflected through participation, trust, norms and values, and freedom of expression, advocacy and information sharing, collective action and empowerment which are important to members in a BA (Woolcock, 2001). Fukuyama (1995) mapped connectivity between BAs and SC arguing that a well built SC is important for BAs' advocacy and effective support to members. According to Woolcock (2001) SC being the value of social networks, should produce relations with productive benefits to promote networks such as BAs.

SC contributes not only to the BA performance, but also to enterprise performance through information, influence, control and power and solidarity benefits to actors (Granovetter, 1973; Coleman, 1988; Ahrne and Brunsson, 2008). First, Information benefits such as information quality, timeliness, and relevance, backed by mutual continuous interactions are shared amongst BA members. Information about opportunities such as acquisition of contract opportunities and current industry innovations and trend, and some externalities such as brokering and agency activities based on reciprocal flow of information can be shared (Agalo, 2010). Second, SC-generated influence, control and power benefits include the creation of influence zone that allows actors to get things done and achieve set goals. This promotes interests and commitment of members towards the social relation and enables them to negotiate favourably to their interest and become powerful players. According to Ouchi (1980) people who gain relatively more influence, control and power usually tend to play leadership roles for the future of the relationship and enterprise performance. Third, solidarity benefits as addressed by Ouchi (1980) and others show that social capital's established norms and beliefs associated with trust and exclusivity in the network allows compliance with set rules and customs and reduce the need of formal control. This result to lower monitoring costs, higher commitment and reduced conflict due to more focus to super-ordinate goals (Ouchi, 1980; Adler and Kwon, 2002). Therefore, SC facilitates BAs in acquisition of resource and functional capabilities necessary for their members' enterprise performance such as financial, physical, technological as well as human capital (Firkin, 2003; Mbura, 2007). It is also a base for collective action, cost saving and simplification of business operations through acquisition and sharing of market information and facilities, joint marketing, purchasing and sub-contracting (McCord, 2005; Mbura, 2007; Rutashobya and Shimba, 2009). Though availability of such SC generated capabilities can enable improved performance of enterprises, their contribution to SMEs performance is more critical due to SMEs challenging business environment (OECD, 2013).

#### 3.3. Elements of Social Capital

Elements of SC are (1) trust and social cohesion (TSC), (2) collective action (CA), (3) information sharing (IS) and (4) network. Trust and social cohesion go together in this study because they are both off-springs of a relational SC perspective (Hazleton and Kennan, 2000; Dudwick et al., 2006). Social cohesion is the tenacity of social bonds and their dual potential to include or exclude members of the association. This can be demonstrated through social events such as weddings, funerals and other seasonal occasions (Hazleton and Kennan, 2000). Trust is referred to as a sense that members of the social structure (such as BAs) are conducting their relations in good faith and the absence of individuals who act out of self interest. Trust is the key component of the relational dimension of SC. The formation of effective and stable relationships depends on the existence of relational SC. Trust is frequently cited as a major element of SC and is central to relational dimension (Grootaert and Bastelaer, 2002b). Trust has been seen as both pivotal to developing relationships (Cowles, 1997; Lewicki et al., 1998) and a product of effective relationships. There two types of trust which are particularly important to SC, benevolence based trust and cognitive based trust. Benevolence based or affective trust is established upon the perception that others' intentions and motives are mutually beneficial, and that both parties have interpersonal caring. Therefore an individual trusts when they express confidence in others intentions and motives (Lewicki et al., 1998). Competence based or cognitive trust is grounded in the belief that others' are dependable and reliable. When individuals trust, they believe that others will behave as expected and meet their obligations (Lewicki et al., 1998)

Collective action (CA) as SC element was primarily mapped by Olson (1965). According to Dudwick et al. (2006) and World Bank (2006) CA is how depth people work with others in their association on joint projects and/or in response to a problem or crisis. For business community, CA is used to deal with constraints beyond enterprise ability (Labianca et al., 1998; Hedaa, 1999; Gabbay and Leenders, 2002). This shows that CA takes place in organizations or structural social relations. As observed by Meinzen-Dick et al. (2004) CA definitions have in common the following features: the involvement of a group of people, shared interests, common and voluntary actions to pursue those shared interests. They also noted that the CA can take a form of cooperation and coordination. Uphoff (1993) noted that people in CA consider the consequences of violating association expectations regarding participation norms. Ostrom (1990) described as "the logic of CA" and focuses on getting individuals to pursue their joint benefits rather than their individual welfare. According to Hirschman (1984) CA happens in two aspects. One is when there are multiple cases where CA is instigated by adverse experience to which a group of people is affected, and two, focuses on probing on the conditions under which people take action when there is no expected actions from regulatory mechanisms. CA is an alternative where formals fail to deliver (Ostrom, 2004). It is carried out by formal and informal organizations settings, where local networks or local groups organize, cooperate and coordinate actions to achieve specific short-term purposes.CA can be influenced by a number of factors. First, the characteristics of resources involved and the knowledge and predictability of such resources (Pretty, 2003). The second factor is the characteristics of the group involved, which should have an appropriate size and homogeneity; and above all, it should allow the participants involved in the CAs to increase their social relationships through trust, norms, reciprocity, obligations and expectations, values and attitudes, culture, information and knowledge, associations/institutions, rules and sanctions. The third factor is the involved institutional arrangements (North, 1990; Ostrom, 1990; Evans, 1995). The success will depend on set rules and effective monitoring and sanction systems. According to Mantino (2010) the rules implemented for CA should be linked to the combination of 'human capital' (knowledge resources), social capital (trust, reciprocity and other social relations) and 'political capital' (capacity for CA). Fourth, external forces and authorities also affect CA to a large extent.

Another element of SC is communication and information sharing (IS). These are patterns and means by which BA or network members receive and share information regarding such issues as BA performance, market conditions, investment opportunities, and the extent of access to media infrastructures. Networks and trust are the key components of SC in structural and relational perspectives respectively but communication and IS is one of the

cognitive relations of SC enabling learning and sharing of knowledge. Scholars support that long term economic change is through the coordination of economic activities, the facilitation of collaborations across social, political, economic, and cultural divides and the institutionalization of cooperation in a society. The coordination, collaboration and cooperation is possible only if there is communication and IS between different actors (Murphy, 2002). The information asymmetry has been a major hindrance in acquiring, distributing and utilizing resources such as economic/financial, human, physical, organizational and technological capital. SC for example, facilitates policies formulation, reforms and economic performance through enabling participation, trust, freedom of expression, advocacy and policy formulation and implementation through effective communication and IS (Fukuyama, 1995). For SMEs to get public services for legal and statutory operations such as registration, licensing, taxation and government guarantees need to access information from the sources and share them with trustful people for filtration and reduction of risks. The acquisition of capabilities such as accessing markets and technical business services, subcontracting arrangements, joint marketing, advocacy for a better business and policy environment, depend on access to information, its infrastructure and information flow (Kotler, 2001; Goldsmith, 2002; Mbura, 2007; Agalo, 2010).

Nuzzo (2010); Sabatini (2009); Putnam (1993) and others have proposed social capital synthetic indicators based on the combination of different social attitudes. The main reason of this approach is the multi-dimensional nature of the concept of social capital as advocated by many social scientists (Putnam, 1993; Cote and Healy, 2001). The synthetic approach combines many different social aspects and determines the average (such as family and friends network, interest in public affairs, trust in people and institutions and so on) into a single synthetic measure. The indicator is called synthetic properly because it represents a virtual construction. In other words, is very difficult to define. On the other hand, outcome-based indicators enable to establish the impact of social capital to a targeted society (Guiso *et al.*, 2004).

## Trust and Social Cohesion - Synthetic based on Sabatini (2009); Nuzzo (2010); Putnam et al. (1993)

- Feeling Valued by the BA
- Trust of BA Leaders
- Trust of Members of Business Associations
- Visiting fellow BA members for business discussions
- Possibilty to Ask / Get Help to man Business on Absence
- Freedom to Speak in BAs

## **Information sharing -** *Synthetic based on* Sabatini (2009);Nuzzo (2010)

- BA members attendance of events
- Likeliness of visiting fellow members
- Telephone conversation with fellow members
- Knowledge of sources of appropriate information.
- Members choice of information source
- BA involvement in promoting information sharing

### Collective Action - Synthetic based on Sabatini (2009);Nuzzo (2010)

- Participation in collective action
- Collective action by confronting the government
- Knowing committee members of BAs
- Extent of cohesiveness among members

## Empowerment/ Provision of Functional/ Operational Capabilities and Network - Outcome based on Guiso et al. (2004). This is not covered in this study

- Financial Services
- Research & Development
- Marketing services,
- Management & Leadership
- Production, Quality of Products and Technology
- Trade mission, Trade Fair & Exhibitions

#### 4. FINDINGS

#### 4.1. Social Capital in terms of Trust and Social Cohesion

This section presents findings about levels of trust and social cohesion in BAs. The composite means are established using SPSS formular for creating Unit-Weighted Composite Variable

 $TSCC = Mean (TSC_1, TSC_2, TSC_3, TSC_4, TSC_5, TSC_6, TSC_7, \dots, TSC_n)$ 

Where TSCC, is Trust and Social Cohesion Composite

TSC<sub>1-n</sub>, are various trust and social cohesion variables

Multi-indicators of trust and social cohesion were used to construct SC variable composites, these included: Members' feeling valued by BAs, members' trustful to BA leaders, members trust to fellow members, tendency of visiting businesses of fellow members, Possibility to ask/get help to man business on absence, freedom to speak when having disagreement to everyone.

**Feeling Valued by the BA:** The respondents were asked the following question: "Do you feel valued by the business association?" The results show that AMMIRWA, APPROBUJAAR and AMAGRO members felt mostly valued by their associations. Most of TAFOPA members felt not valued. Figure.1 shows the extent to which of BA members were valued:

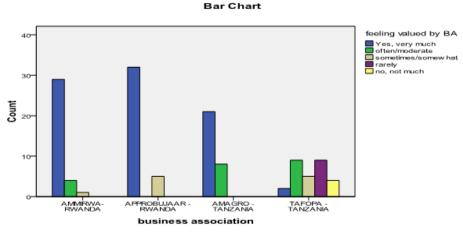
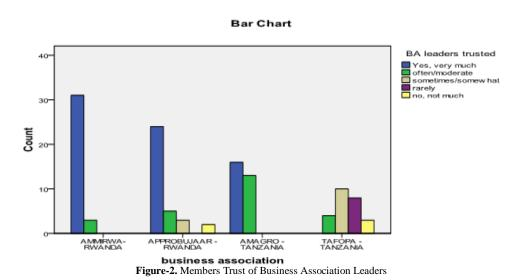


Figure-1. Members' feeling valued by BAs

Trust of Business Association Leaders: It was found that all AMAGRO respondents (100%) had trust in their leaders, because no respondent had indicated any element of lack of trust. Similarly, AMMIRWA leaders attracted such trust to varied extents. Though there is high trust to APPROJUBAAR leaders, there were few respondents who showed that the leaders were sometimes or somewhat trusted. It was established that there is little trust to TAFOPA leaders. The results are presented in the Figure 2:



Trust of Members of Business Associations: The BA members were also asked to determine the percentage of business association's members who were trustful. The results showed that 49% and 77% of AMMIRWA and APPROBUJAAR of Rwanda respectively are excellently trustful, hence making 63% of members to be regarded as excellently trustful in Rwanda. In Tanzania, only 15% of members were regarded as excellently trustful. On average,

it was determined that 49% and 23% of AMMIRWA and APPROBUJAAR of Rwanda were trustful above average. In Tanzania, 100% and 20% of AMAGRO and TAFOPA members, respectively, reported to have above average trust. It was also determined that 50% of TAFOPA members were averagely trustful.

Visiting Fellow BA Members for Business Discussion: Respondents were asked to indicate their extent of visiting each other within one month. The results in Figure 3 show that members of AMMIRWA and AMAGRO visited their fellow members most frequently followed by APPROBUJAAR. TAFOPA members were not visiting.

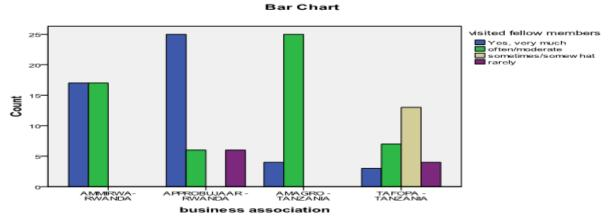


Figure-3. Tendency of Visting Fellow Members for Business Discussion

**Possibilty to Ask/Get Help to man Business on Absence:** Entrepreneurs in Rwanda were more readily to ask/get help than entrepreneuers from Tanzania. Figure 4 presents the results:

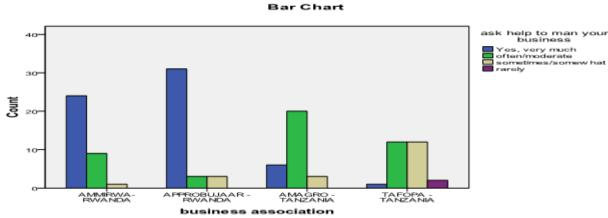


Figure-4. Possibilty to Ask/Get Help to Man Business on Absence

Freedom to Speak in BAs: When responding to a question "If you disagree with what everyone else agreed on in a BA meeting, would you feel free to speak out?" Figure 5 presents the results. It is showing that with AMAGRO, a member can disagree with everybody in the association meeting and still feel free and safe to speak out without fear. There is a mixed results from other associations, about 20% of AMMIRWA respondents that they cannot speak out their views freely, and 22% of APPROBUJAAR respondents reported to reserve their opinions in case they do not accept on issues. The TAFOPA respondents indicated that 45% would not speak in case of total disagreement.

#### **Bar Chart**

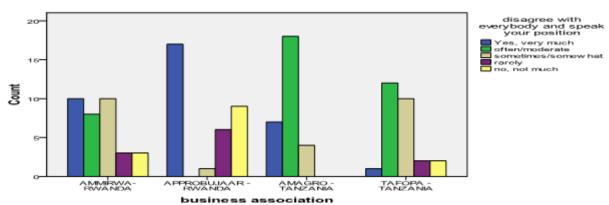


Figure-5. Freedom to Speak when Having Disagreement to Everyone

#### 4.2. Trust and Social Cohesion Composite

Results of the multi-indicators were used to construct a Trust and Social Cohesion Composite. The indicators are members' feeling valued by BAs, members' trustful to BA leaders, members trust to fellow members, tendency of visiting businesses of fellow members, Possibilty to ask/get help on absence, freedom to speak when having disagreement. 1 is scaled the highest and 5 the lowest. Table 6.2 presents the distribution of trust and social cohesion composite variable in BAs: Therefore, in terms of trust and social cohesion, Rwanda is better than Tanzania having a composite mean of 1.6 against 2.3. Futher, data showed that 66% of Rwandan respondents noted "yes, very much" trust and social cohesion and 27% noted that there is moderate trust and social cohesion. This speaks that 92% of Rwandan respondents showed that there is higher trust and social cohesion in Rwandan BAs and enterprises. In comparison, to Tanzanian results, only 25% of Tanzanian respondents indicated that there is high level trust and social cohesion and 24% indicated that there is moderate trust and social cohesion in BAs. The results indicated that only 27% of TAFOPA members indicated that there is trust and social cohesion in their BA. It was also discovered that only 27% of TAFOPA members indicated that there is trust and social cohesion in their association, while 59% were indifferent and 14% indicated that there is no trust and social cohesion. Table 6.3 shows the levels of trust and social cohesion in BAs:

### **Bar Chart**

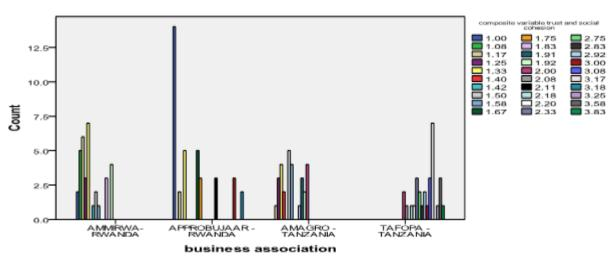


Figure-6. Summary of Trust and Social Cohesion Composite in BAs

Table-2. Comparative Composite Variable Trust and Social Cohesion in BAs

Country	<b>Business Association</b>	Mean	N	Std. Deviation
	AMMIRWA	1.3725	34	.29675
Rwanda	APPROBUJAAR	1.5751	37	.69734
	AMAGRO	1.5958	29	.27723
Tanzania	TAFOPA	2.8925	29	.51086

Trust and social cohesion composite in each BAs shows that in Tanzania, AMAGRO Composite Mean = 1.59 and TAFOPA's Composite Mean = 3.0. The Tanzanian mean for trust and social cohesion is 2.3. Trust and social cohesion composite mean in BAs in Rwanda, AMMIRWA Composite Mean = 1.4 and APPROBUJAR Composite Mean = 1.57. This shows that there is more trust and social cohesion in Rwanda than in Tanzania.

#### 4.2. Social Capital in Terms of Collective Action in BAs

The findings display the ability and willingness of business association members to confront issues, constraints and challenges in unitary joint approach. Collective action goes towards government legal and administative institutions, development community and socio-economic and cultural barriers in doing business. In this area four questions were asked in the questionnaire, all of them composing the collective action as a composite variable. The composite variable mean was established by the formula:

 $CAC = Mean (CA_1, CA_2, ..... CA_n)$ . Where CAC, is Collective Action Composite and  $CA_{1-n}$ , are various Collective Action variables.

BA Members Participation in Collective Action: The findings indicate that Rwandan members of BAs participate more in collective action for demanding improved business environment. Specifically, 100% of AMMIRWA members indicated that they participated in collective action and 85% of APPROBUJAAR indicated the same. In Tanzania, TAFOPA members indicated that 17% had very much participate in demanding improved business environment, 17% had moderate participation and 66% had no participation. The AMAGRO respondents indicated that 11%, 48% and 30% had very much, moderate and somewhat participation respectively, while 11% had not much participated in collective action. Figure 7 presents the findings:

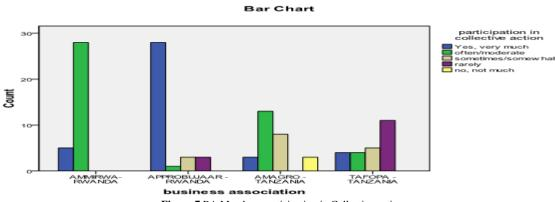


Figure-7.BA Members particiaption in Collective action

Collective Action by Confronting the Government: The BA members participation in confronting the government for improvement of business environment in Tanzania indicates that TAFOPA respondents reported to have no confrontation with government authorities while AMAGRO indicated to have very much confrotation by 11%, moderate confrontation by 44%, and somewhat confrontation by 33%. The Rwandan respondents revealed that their association members are more aggressive in confronting the government as 74% and 26% of APPROJUBAAR

members reported to have very much and moderately participated in confronting the government. On the other hand 21% and 70% of AMMIRWA members reported to have participated in confronting the government "very much" and "moderately" respectively. Figure 8 summarise the results.

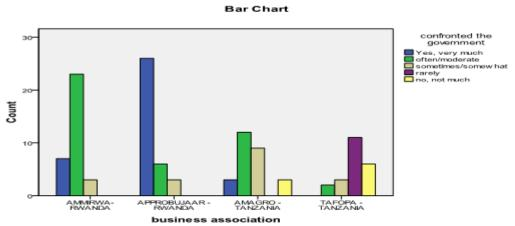


Figure-8. BA Members Participating in Confronting the Government

Members Knowing Committee Members of BAs: Further, the findings showed that BA members in Rwanda know all members in committees running handling important aspects in the BA while that is not the case in Tanzania. This has an impact in timely reporting, action planning and knowing the right people in handling sensitive collective action endeavours. This proves that Rwandans know where to go and whom to approach in case of any business or association related issues or crisis. Figure 9 shows whether a respondent knows some members in committees who are involved with various issues for promoting collective action.

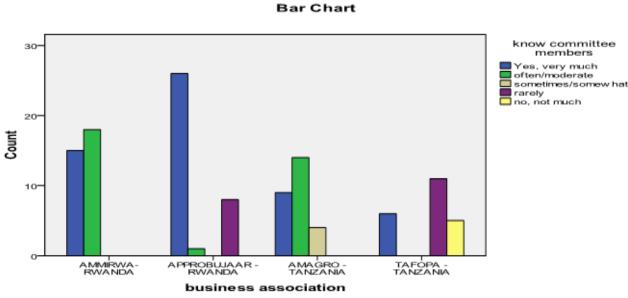


Figure-9. Committee Members Known by Members

Extent of Cohesiveness among Members of Business Associations

A question was administered to respondents so that to know the extent to which members think about the presence of cohesiveness in their business association. In ascertaining the extent, it was revealed that there was no cohesiveness among TAFOPA members and great extent of cohesiveness was found in AMAGRO with 100% of respondents. In Rwanda, on average their associations' members were more cohesive than Tanzanian, 24% had

cohesiveness at a large extent and 76% had judged cohesiveness at moderate extent. APPROBUJAAR members indicated that 53% had cohesiveness at large extent, 38% indicated moderate extent and 9% showed no cohesiveness. These results are in Figure 10:

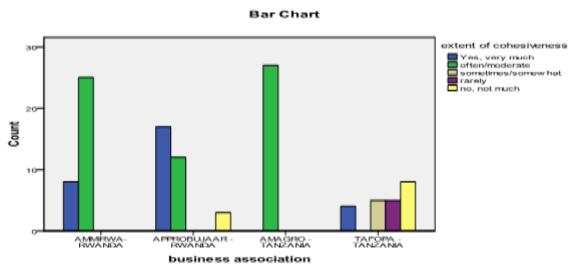


Figure-10. Extent of Cohesiveness in BAs

#### 4.3. Collective Action Composite in BAs

The results of multi-indicators of collective action which are analyzed above were averaged to ascertain the composite construct for collective action for BAs in the study. Figure 6.11 depicts the results and 6. 9 displays the comparative collective action composite for BAs:

The BA members whose composite mean is 1.00 or closer to 1.00 indicated more collective action and those close to 5 indicate poor collective action. The results indicate that the members of APPROBUJAAR engage more in collective action followed by far by AMMIRWA, and AMAGRO. The results indicated that TAFOPA members do not engage much in collective action. Figure 11 and Table 8 facilitate comparison collective action between BAs is concerned.

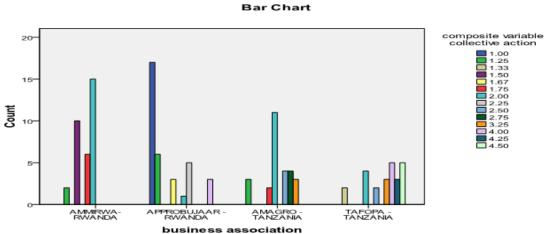


Figure-11. Summary of Collective Action Composite Mean

**Table-8.** Comparative Composite Variable Collective Action

Country	<b>Business association</b>	Mean	N	Std. Deviation
Rwanda	AMMIRWA	1.7576	33	.25376
	APPROJUBAAR	1.5643	35	.88078
Tanzania	AMAGRO	2.2222	27	.56896
	TAFOPA	3.3611	24	1.10436
Total		2.1296	119	.99698

The tables shows that there is more social capital in terms of collective action in Rwandan BAs than Tanzanian BAs. APPROJUBAAR is leading with a composite mean of 1.56 and TAFOPA is the last with a composite mean of 3.36.

#### 4.4. Social Capital in Terms of Communication and Information Sharing in BAs

Sharing of information is one of the key aspects of SC and healthy BA. In principle, lack of information is being identified as a major constraint in doing business. Though, it is a SC aspect, it is also the reason for establishing BAs so as to reduce the cost of business operations to entrepreneurs through reducing information assymetry. Information shared can come from varied sources, shapes and timing; therefore sharing can enable information customization and validation for business decisions. This sections presents the responses to some questions that were combined to form a sharing of information composite. These questions are multi-indicators of a single concept of sharing information. The composite construction of Information Sharing used the following formula:

INFOC = Mean (INFO<sub>1</sub>, INFO<sub>2</sub>, INFO<sub>3</sub> .....INFO<sub>n</sub>)

Where INFOC, is Information Sharing Composite

INFO<sub>1-n</sub>, are various Information sharing variables

The questions which were asked to ascertain the extent of information sharing included three parts; first part had four questions attempting to establish the sharing of information among members or intensity of information sharing, second part had three questions attempting to establish the understanding and choice of members about the source of information and whether the BA was a main choice as a source of information, the last part had one question that traced if the BAs were facilitating sharing of information among members. Most sharing of information include attending events, visiting a fellow member's business, telephone conversations and personal conversation. The sharing of information is possible when members have information to share, knowing the right source of information when needing to make a decision without enough information and are ready for sharing information.

#### 4.5. Intensity of Information Sharing in BAs

The intensity of information sharing shows the magnitude of interactions, occasions and connections between members that gives more opportunity to share information. This intensity is explained in terms of members attendance to events, visiting their fellow members and telephone conversation made with fellow members. The empirical findings are as follows:

BA Members Attendance to Events: The data indicate that 67% of respondents of both Rwandan AMMIRWA and APPROBUJAAR accepted to have very much attending events in the last past months, whereas, AMMIRWA had 51% and APPROBUJAAR had 82%. The AMMIRWA respondents indicate 100% participation in events when very much and moderate attendance is combined. In Tanzania, while TAFOPA respondents indicate 20% of participation, the AMAGRO respondents indicated 100% participation in events when very much and moderate attendance are combined. The results in Figure 6.12:

### 

Figure-12. BA Members' Attendance of Events

*Likeliness of visiting their fellow members:* When examining the intensity of information sharing in terms of members visiting each other, the data showed that except TAFOPA members, who indicated that 46% of respondents showed "very much" and "moderate" likeliness of visiting their fellow members. Other BAs have indicated to have 100% very much and moderate visiting to their fellow members. Figure 6.13 presents the situation:

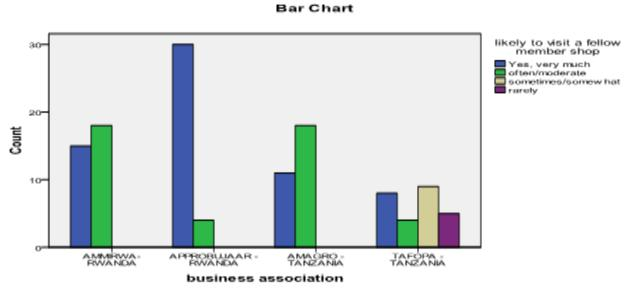


Figure-13. Members Visiting fellow BA Members

Source: Field Data, 2015

**Telephone Conversation with Fellow Members:** The telephone conversations made by members were also traced so as to understand the intensity of information sharing. Two weeks were used as a benchmark in order to know how much someone has communicated to other members within the period. It was revealed that members communicate very much by telephone with their fellow members though what is communicated was not traced. Figure 6.14 illustrates about telephone conversations by members of BAs within two weeks:

#### **Bar Chart**

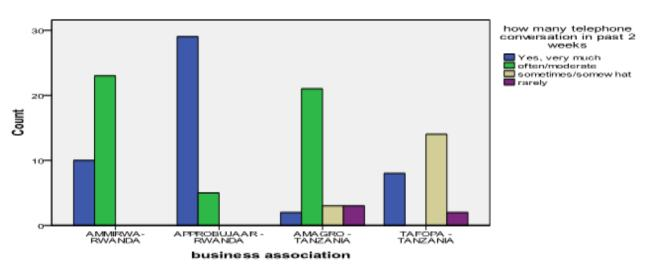


Figure-14. Telephone Conversation with Fellow Members Within Two Weeks

Knowledge and Choice of Source of Information by Members: The knowledge of source of appropriate information is crucial for right decision making and choice of source of information. The results show that the members of AMMIRWA, APPROJUBAAR and AMAGRO know very much and moderately where to get appropriate information (see Figure 6.15). Nevertheless, APPROJUBAAR and TAFOPA members seem to have not expected their business association as a main source of information. The statistics show that 100% of both AMMIRWA and AMAGRO members who were respondents to this study see their association as a main source of information in "very much" (by 60%) and "moderate" (by 40%). Figure 6.15 shows the members' choice of BAs as a source of information:



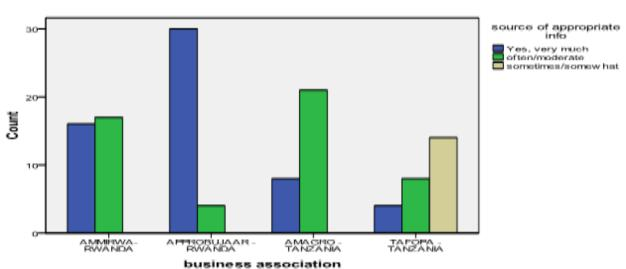


Figure-15. Members Knowing Source of Appropriate Information

#### **Bar Chart**

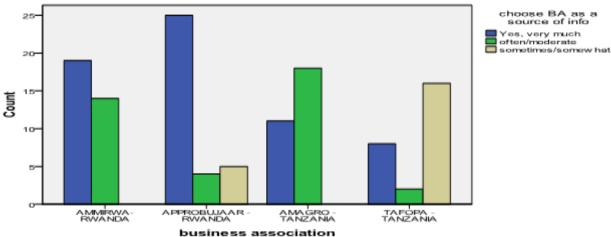


Figure-16. Members Choice of a BA as a Source of Information

Involvement of BAs in Promoting Information Sharing: The results indicate that BAs in Rwanda engage more in promoting of information sharing than Tanzanian associations. Though that is the amalgamated fact, it shows that the AMAGRO in Tanzania is equally promoting information sharing as Rwandan associations while TAFOPA is lagging far behind. The analyzed data indicate that 15 out of 33 AMMIRWA respondents responded that their association was "very much" promoting information sharing, this is 45% of AMMIRWA respondents while 55% showed that sharing of information was promoted "moderately". In APPROBUJAR, 28 out of 34 respondents responded that their association was "very much" promoting information sharing. This is 82% of APPROBUJAAR respondents while 18% showed that sharing of information was promoted "moderately". It is noted that there was no Rwandan respondent who denied the engagement of their association in promoting information sharing. On the other hand all AMAGRO members (of Tanzania) also did not deny the participation in information sharing; 10 out of 29 and 19 out of 29 respondents being 34% and 66% indicated that their association was promoting information sharing "very much" and "moderately" respectively. However, 70% of TAFOPA members indicated that their association did not promote information sharing at all. Table 6.12 shows the results about the extent BAs involve in promotion of information sharing:

Table-11. Business Associations' Promotion of Information Sharing

	Business association				
BA Promote info	o RWANDA		TANZANIA		
sharing	AMMIRWA	APPROBUJAAR	AMAGRO	TAFOPA	Total
"Yes, very much"	15	28	10	4	57
"often/moderate"	18	6	19	4	47
"sometimes"	0	0	0	18	18
Γotal	33	34	29	26	122

#### 4.6. Information Sharing Composite in BAs

Information sharing construct made from questions bearing multi-indicators of information sharing showed the concentrated mean scored for sampled BAs. The results indicate that the members from AMMIRWA, APPROBUJAAR and AMAGRO are used to share information while those from TAFOPA hardly share information. The members whose composite mean is 1.00 or closer to 1.00 indicated more information sharing and those close to 5 indicate poor information sharing. The composite mean for TAFOPA for example, concentrated between 2.88 to 3.32

showing that 60% of their members were not sharing information. APPROJUBAAR members indicated to have highly sharing information.

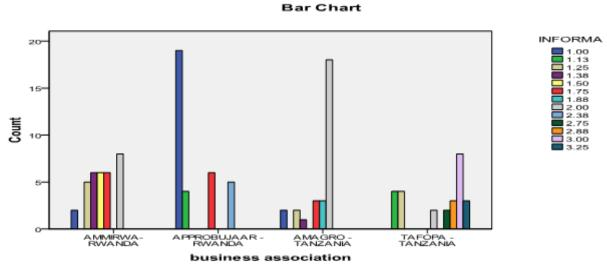


Figure-17. BA and Information sharing composite means

Table 6.14 summarizes the composite comparative statistics of various BAs on information sharing. The findings indicate that Rwandan BAs engage more in information sharing than Tanzanian BAs. APPROJUBAR members are enganged most in sharing information with a composite mean of 1.35. AMMIRWA follows with a composite mean score of 1.57. AMAGRO of Tanzania has composite score of 1.8 and TAFOPA has a composite score of 2.36

Table-12. Comparative Composite Variable Information Sharing in BAs

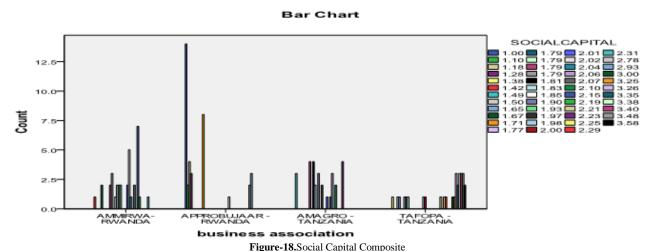
Country	Business association	Mean	N	Std. Deviation
	AMMIRWA	1.5758	33	.31084
Rwanda	APPROBUJAAR	1.3493	34	.51473
Tanzania	AMAGRO TAFOPA	1.8190 2.3606	29 26	.31620 .84950

Table-13. Comparative Composite for Social Capital Variables in BAs

<b>Business Association</b>		Trust and Social Cohesion	Collective Action	Information Sharing	Total
AMMIRWA- RWANDA	Mean	1.3725	1.7576	1.5758	1.568
	Std. Dev.	.29675	.25376	.31084	
APPROBUJAAR -	Mean	1.5751	1.5643	1.3493	1.496
RWANDA	Std. Dev.	.69734	.88078	.51473	
AMAGRO – TANZANIA	Mean	1.5958	2.2222	1.8190	1.879
	Std. Dev.	.27723	.56896	.31620	
TAFOPA – TANZANIA	Mean	2.8925	3.3611	2.3606	2.871
	Std. Dev.	.51086	1.10436	.84950	
Total	Mean	1.8225	2.1296	1.7377	1.896
	Std. Dev.	.75886	.99698	.63604	

#### 5. GRAND SOCIAL CAPITAL IN BAS IN RWANDA AND TANZANIA

This section presents and compares grand Social Capital in Business Associations in Rwanda and Tanzania namely, AMMIRWA and APPROJUBAAR of Rwanda and AMAGRO and TAFOPA of Tanzania. Social capital is a composite construct variable from composite mean scores of its elements, namely (1) trust and social cohesion, (2) collective action, (3) information sharing and (4) empowerment or capabilities. The multi-indicators of social capital or calculated social capital variables are summarised in Table 6.15, the columns show the SC variables which are the inputs for SC composite construct. Each social capital element's composite construct is formed by a number of multi-indicators as shown in previous sections.



#### 6. CONCLUSION

The empirical findings of this study which sought to analyse and compare social capital in terms of trust and social cohesion, collective action and sharing of information in BAs of Rwanda and Tanzania. In terms of trust and social cohesion as elements of social capital, Rwanda is better than Tanzania having a grand composite mean of 1.6 against 2.3. Empirical results in terms of collective action indicate BAs of Rwanda have more social capital than Tanzanians. BAs of Rwanda have composite mean of 1.76 for AMMIRWA and 1.6 of APPROJUBAAR against Tanzanian composite mean of 2.2 of AMAGRO and 3.4 of TAFOPA. The findings about social capital in in terms of information sharing indicate that members of Rwandan BAs engage more in sharing information than Tanzanian BAs. AMMIRWA and APPROJUBAAR of Rwanda had information sharing composite mean of 1.6 and 1.3 respectively as compared to 1.8 and 2.4 of Tanzanian AMAGRO and TAFOPA respectively. When data were combined on country basis, it was established that 69% of Rwandan respondents had social capital composite mean of between 1.0 and 2.0 against 48% of Tanzanian respondents with the same social capital score. The study also established that 92% of Rwandan respondents including the 100% respondents of AMMIRWA had composite mean social capitalores between 1.0 and 2.19 against 50% of Tanzanian respondents commanding the same scores. Based on this it can be concluded that there is more SC in Rwandan business associations belonging to food processing SMEs than in Tanzanian business associations belonging to the same sub-sector. If the general tendency of BAs in all sectors in Rwanda in terms of possession of social capital is likely to be the same as researched BAs, it is likely to expedite the innovation and development of the private sector countrywide in Rwanda. It is therefore, concluded that, Rwandan business associations have more social capital than Tanzanian ones and so would influence the private sector and the economy. The implication is that Rwanda as a country with organised and empowering social capital structures can develop faster than Tanzania.

#### **REFERENCES**

- Adler, P. and S.-W. Kwon, 2002. Social capital: Prospects for a new concept. Academy of Business Review, 27(1): 17-40.
- Agalo, V., 2010. Informal cross border trade in East African community: Implications for regional integration and development.

  Nairobi: CUTS Africa Resource Centre.
- Ahrne, G. and N. Brunsson, 2008. Meta-organizations. Cheltenham: Edward Elgar.
- Bennett, R. and M. Ramsden, 2007. The contribution of business associations to SMEs: Strategy, bundling or reassurance? International Small Business Journal, 25(1): 49-76.
- Bennett, R.J., 2000. The logic of membership of sectoral business associations. Review of Social Economy, 58(1): 17-42.
- Bourdieu, P., 1986. The forms of Capital, in J. Richardson, ed. Handbook of theory and research for the sociology of education. Westport: Greenwood Press.
- Bowles, S. and H. Gintis, 2002. Social capital and community governance. Economic Journal, 112(483): 419-436.
- Coleman, J., 1988. Social capital in the creation of human capital. American Journal of Sociology, 94(Supplement): S95-S120.
- Coleman, J., 1990. Foundations of social theory. Cambridge: Harvard University Press.
- Cote, S. and T. Healy, 2001. The well-being of nations. The role of human and social capital. Paris: Organisation for Economic Co-operation and Development.
- Cowles, D., 1997. The role of trust in customer relationships. Management Decision, 35(4): 273-282.
- Doner, R. and B. Schneider, 2000a. Business associations and economic development: Why some associations contribute more than others. Business and Politics, 2(3): 261-288.
- Dudwick, N., K. Kuehnast, V. Jones and M. Woolcock, 2006. Analyzing social capital in context: A guide to using qualitative methods and data. Available from <a href="http://www.worldbank.org/poverty/scapital/htm">http://www.worldbank.org/poverty/scapital/htm</a> [Accessed 12/6/ 2012].
- Evans, P., 1995. Government action, social capital and development: Reviewing the evidence on synergy. Princeton, N.J.: Princeton University Press.
- Firkin, P., 2003. Entrepreneurship capital. In De Bruin, A. (Ed). Entrepreneurship: New perspective in a global Age. Aldershot: Ashgate. pp: 57-75.
- Fukuyama, F., 1995. Social capital and the global economy. Foreign Affairs, 74(5): 89-103, quoted in Halpern, D. (1999) Social capital: the new golden goose. Faculty of Social and Political Sciences, Cambridge University. Unpublished Review.
- Gabbay, S. and R. Leenders, 2002. Social capital of organizations: From social structure to the management of corporate social capital (Working Paper). Groningen: Univ. of Groningen, Research Institute SOM (Systems, Organisations and Management).
- Goldsmith, A., 2002. Business associations and better governance in Africa. Public Administration Development, 22(1): 39–49.
- Granovetter, M., 1973. The strength of weak ties. American Journal of Sociology, 78(6): 1360-1380.
- Grootaert, C. and V. Bastelaer, 2002b. Introduction and overview. 1-7 in the role of social capital in development. (Eds). Bastelaer V. Melbourne: Cambridge University Press.
- Guiso, L., P. Sapienza and L. Zingales, 2004. The role of social capital in financial development. American Economic Review, 94(3): 526-556.
- Hazleton, V. and W. Kennan, 2000. Social capital: Reconceptulizing the bottom line. Corporate Communications: An International Journal, 5(2): 81-86.
- Healy, T., 2001. Health promotion and social capital. Conference Paper. International Evidence for the impact of Social Capital on Well Being. National University of Ireland, Galway.
- Hedaa, L., 1999. Black holes in networks. Advances in International Marketing, 9(1): 131-145.
- Hirschman, A., 1984. Getting ahead collectively: Grassroots organizations in Latin America. New York: Pergamon Press.
- Kotler, P., 2001. Marketing management. 10th Edn., New Delhi: Prentice Hall.
- Labianca, G., D.J. Brass and B. Gray, 1998. Social networks and perceptions of intergroup conflict: The role of negative relationships and third parties. Academy of Management Journal, 41(1): 55-67.

- Lewicki, R.J., D.J. McAllister and R.J. Bies, 1998. Trust and distrust: New relationships and realities. Academy of Management Review, 23(1): 438-458.
- Mantino, F., 2010. Understanding delivery mechanisms in EU rural development policies: An institutional approach. Paper Presented at the 118th Seminar of the EAAE Rural Development: Governance, Policy Design and Delivery, Ljubljana, Slovenia August 25–27.
- Marshall, A., 1920. Principles of economics. London: Macmillan.
- Mbura, O., 2007. The role of entrepreneurial networks in the acquisition of marketing information (MI) resources: Selected small manufacturing firms in Tanzania. PhD Thesis, University of Dar es Salaam.
- McCord, M.T., 2005. The role of business associations, civil society and media in addressing corruption. Romania: CIPE.
- Meinzen-Dick, R., M. Di Gregorio and N. McCarthy, 2004. Methods for studying collective action in rural development. Agric Syst, 82(3): 197–214.
- Miruka, O.C., 2007. Social capital and good governance in Kenyan public provisioning. PhD Thesis, University of Witswatersrand, Johanesburg.
- Moore, P. and L. Hamalai, 1993. Economic liberalization, political pluralism and business associations in developing countries. World Development, 21(12): 1895-1912.
- Murphy, J., 2002. Networks, trust, and innovation in Tanzania's manufacturing sector. World Development, 30(4): 591-619.
- Mwangi, I. and A. Ouma, 2012. Social capital and access to credit in Kenya. American Journal of Social and Management Sciences, 3(1): 8-16.
- Narayan, D. and L. Pritchett, 1999. Cents and sociability: Household income and social capital in rural Tanzania. Economic Development and Cultural Change, 47(4): 871-897.
- North, D., 1990. Institutions, institutional change, and economic performance. New York: Cambridge University Press.
- Nuzzo, G., 2010. Un seconolo di statistiche sociali: Persistenza oconvergenza tra le regioni Italiane? Quaderni dell'Ufficio Ricerche Storiche Banca d'Italia N.11 December 2006.
- OECD, 2013. Providing agri-environmental public goods through collective action. Paris: OECD Publishing.
- Olson, M., 1965. The logic of collective action. Cambridge: Harvard University Press.
- Ostrom, E., 1990. Governing the commons: The evolution of institutions for collective action. New York: Cambridge University Press.
- Ostrom, E., 2004. Understanding collective action. In: Meinzen-Dick R, Gregorio M D (Eds). Collective action and property rights for sustainable development, 2020 vision for food, agriculture and the environment. Washington: Focus 11, IFPRI International Food Policy Research Institute.
- Ouchi, W., 1980. Markets, bureaucracies and clans. Andministrative Science Quarterly, 25: 129-141.
- Pedersen, P., 2003. Flexibility, networks and clusters: Strategies of small enterprise development in unstable developing economies. In Kappel, R., Dornberger, U., Meier, M., and Rietdorf, U (Eds). Hamburg: Klein- und Mittelunternehmen in Entwicklungslaender.
- Pretty, J., 2003. Social capital and the collective management of resources. Science, 302(5652): 1912–1914.
- Putnam, R., 1993. The prosperous community: Social capital and public life. American Prospect, 4(13): 35-42.
- Putnam, R., L. Leonardi and R. Nanetti, 1993. Making democracy work. Civil traditions in modern Italy. New Jersey: Princeton.
- Republic of Kenya, 2010. Kenya vision 2030. Available from <a href="www.vision2030.go.ke">www.vision2030.go.ke</a> [Accessed 20/7/2012].
- Republic of Rwanda, 2012. Rwanda vision 2020. Available from <a href="www.gov.rw">www.gov.rw</a> [Accessed 15 March, 2013].
- Rotich, M.C., 2005. Food processing: Agro industries: Policy and strategies to encourage food value addition in an industrial setting. Workshop on Value Addition on Agricultural Products Nairobi 3rd 4th March 2005.
- Rutashobya, L. and A. Shimba, 2009. Networks, social networks and entrepreneurial outcomes in Tanzania. Journal of African Business, 10(1): 67-83.
- Sabatini, F., 2009. Social capital as social networks: A new framework for measurement and an empirical analysis of its determinants and consequences. Journal of Socio-Economics, 38(3): 429-442.

- Schiff, M., 1998. Regional integration as diplomacy. World Bank Economic Review, Oxford University Press, 12(2): 271-295.
- Sullivan, J., K. Bettcher and A. Shkolnikov, 2006. Business associations, business climate, and economic growth: Evidence from transition economies. Washington DC: CIPE.
- Uphoff, N., 1993. Grassroots organizations and NGOs in rural development: Opportunities with diminishing states and expanding markets: World Development, 21(4): 607-622.
- URT, 2003. Tanzania SME development policy, 2003. Mkukuta II, NDV 2025, Kilimo KWANZA. Available from <a href="https://www.tanzania.go.tz">www.tanzania.go.tz</a> [Accessed April, 2012].
- URT, 2005. National strategy for growth and reduction of poverty 2005-2010. Available from <a href="www.tanzania.go.tz">www.tanzania.go.tz</a> [Accessed 22 May, 2015].
- URT, 2009. Kilimo Kwanza. Available from <a href="www.tanzania.go.tz">www.tanzania.go.tz</a> [Accessed June 2015].
- Warren, R., 2008. The nature and logic of bad social capital. The handbook of social capital. (Eds). Dario Castiglione, Jan Van Deth, and Guglielmo Wolleb. NY: OUP.
- Woolcock, M., 2001. The place of social capital in understanding social and economic outcomes. ISUMA Canadian Journal of Policy Research, 2(1): 11-17.
- World Bank, 2006. Enhancing agricultural innovation: How to go beyond the strengthening of research systems. Washington: The World Bank.

#### **BIBLIOGRAPHY**

- Araujo, L. and G. Easton, 1999. A relational resource perspective on social capital. In R.Th. A. J.B. Leenders and S. M. Gabbay (Eds). Corporate social capital and liability: Boston: Kluwer. pp: 68-87.
- Cohen, S. and N. Kaimenakis, 2007. Intellectual capital and corporate performance in knowledge intensive SMEs. Learning Organisation, 14(3): 241 262.
- Coleman, W., 1985. Analysing the associative action of business: Policy advocacy and policy participation. Canadian Public Administration, 28(3): 413-433.
- Daud, S. and Y. Wan, 2010. Knowledge management and firm performance in SMEs: The role of social capital as a mediating variable. Asian Academy of Management Journal, 15(2): 135 -155.
- Doner, R. and B. Schneider, 2000b. The new institutional economics, business associations and development. ILO Discussion Papers, 110: 1-25.
- Fafchamps, M. and B. Minten, 1999. Social capital and the firm: Evidence from agricultural trade. World Bank, Social Capital Initiative (SCI), Working Paper No. 17.
- Fukuyama, F., 2000. Social capital and civil society international monetary fund Working Paper WP/00/74.24.
- Gargiulo, M. and M. Benassi, 1999. The dark side of social capital. In Gabbay, S. M. (Ed.). Corporate social capital and liability.

  Amsterdam: Kluwer Academic Publishers.
- Geys, B. and Z. Murdoch, 2008. How to make head or tail of bridging and bonding? Addressing the methodological ambiguity. British Journal of Sociology, 59(3): 435-454.
- Ghauli, P., 2001. Using networks to solve export-marketing problems of small and medium firms from developing countries. European Journal of Marketing, 37(5/6): 728-752.
- Grootaert, C., 1997. Social capital: The missing link? In expanding the measure of wealth: Indicators of environmentally sustainable development. Environmentally Sustainable Development Studies and Monographs Series No. 7. Washington, DC: The World Bank.
- Hall, R. and C. James, 1999. Why do some countries produce more output per worker than others? Quarterly Journal of Economics, 114(1): 83-116.
- Helliwell, J. and R. Putnam, 1995. Economic growth and social capital in Italy. Eastern Economic Journal, 21(3): 295-307.
- Jessop, B., 2008. State power: A strategic-relational approach. Cambridge: Polity Press.

- Krackhardt, D. and J.R. Hanson, 1993. Informal networks: The company behind the chart. Harvard Business Review, 71(4): 104-
- Marshall, G., 1998. A dictionary of sociology. New York: Oxford University Press.
- McCormick, D., 1999. African enterprise clusters and industrialization: Theory and reality. World Development, 27(9): 1531–1552.
- McCormick, D. and P. Pedersen, 1996. Small enterprises: Flexibility and networking in an African context. Nairobi:Longhorn Kenya.
- Meghana, A., D. Asli and V. Maksimovic, 2011. Small vs. Young firms across the world contribution to employment, job creation and growth. 2-3. Policy Research Working Paper; No. WPS 5631. Washington, DC: World Bank. Available from <a href="http://documents.worldbank.org/curated/en/2011/04/16920541/small-vs-young-firms-across-world-contribution-employment-job-creation-growth">http://documents.worldbank.org/curated/en/2011/04/16920541/small-vs-young-firms-across-world-contribution-employment-job-creation-growth</a> [Accessed 10/9/2015].
- Mills, J., D. Gibbon, J. Ingram, M. Reed, C. Short and J. Dwyer, 2010. Collective action for effective environmental management and social learning in Wales. Proceedings of the 9th European IFSA Symposium, 4–7 July 2010. Vienna, Austria.
- Nahapiet, J. and S. Ghoshal, 1998. Social capital, intellectual capital and organizational advantage. Academy of Management Review, 23(2): 242-266.
- Nanayakkara, G., H. Wijewardena and A. De Zoysa, 2008. The owner/manager's mentality and the financial performance of SMEs. Journal of Small Business and Enterprise Development, 15(1): 150-161.
- Narayan, D., 1999. Bonds and bridges: Social capital and poverty. Policy Research Working Paper 2167. Poverty Reduction and Economic Management Network. Washington, D.C: World Bank.
- Olson, M., 1982. The rise and decline of nations. New Haven, CT: Yale University Press.
- Ostrom, E., 2007. Collective action theory. In: Boix C, Stokes S (Eds). The Oxford handbook of comparative politics. Oxford: Oxford University Press.
- Park, S., 2007. The role of trade associations in Notheast Asian economic growth during the 1st half of the 20th century. Asian Pacific Economic and Business History Conference (APEBH), University of Sydney. 12-14 February.
- Pedersen, P., 1997a. Small African towns between rural networks and urban hierarchies. Aldershot: Avebury.
- Putnam, R., 1995. Bowling alone: America's declining social capital. Journal of Democracy, 6(1): 65-78.
- Putnam, R., 2000. Bowling alone the collapse and revival of American community. New York: Simon & Schuster.
- Robu, M., 2013. The dynamic and importance of SMEs in economy. USV Annals of Economics and Public Administration, 13(1-17): 84-89.
- Sen, K., 2010. From collusion to collaboration: State-business relations and economic performance in India. Institute for policy and development management. Machester: IPPG.
- Shimba, A.I., 2006. The impact of networking activities on performance of SMEs: A study of Tanzanian Manufacturing firms. PhD Thesis, University of Dar es Salaam.
- Temple, J., 1998. Initial conditions, social capital and growth in Africa. Journal of African Economies, 7(3): 309–347.
- Wilson, P.A., 1997. Building social capital: A learning agenda for 21st century. Urban Studies, 34 (5-6): 745 -760.
- World Bank, 1993. The East Asian miracle. New York: Oxford University Press.
- World Bank, 2000. World Development Report (2000/2001): Attacking Poverty. New York: Oxford University Press.
- World Bank, 2009. World Development Report 2010: Development and Climate Change., Washington D. C: The World Bank.
- Zafirovski, M., 2005. Social exchange theory under scrutiny: A positive critique of its economic-behaviorist formulations. Electronic Journal of Sociology, 2(2): 1-40.

Views and opinions expressed in this article are the views and opinions of the authors, International Journal of Asian Social Science shall not be responsible or answerable for any loss, damage or liability etc. caused in relation to/arising out of the use of the content.